STEPS TO ACQUIRE A BUSINESS MAILER ID

STEP-BY-STEP INSTRUCTIONS FOR ANY BUSINESS.

BY: PRINTING CONCEPTS

ACQUIRE A BUSINESS MAILER ID

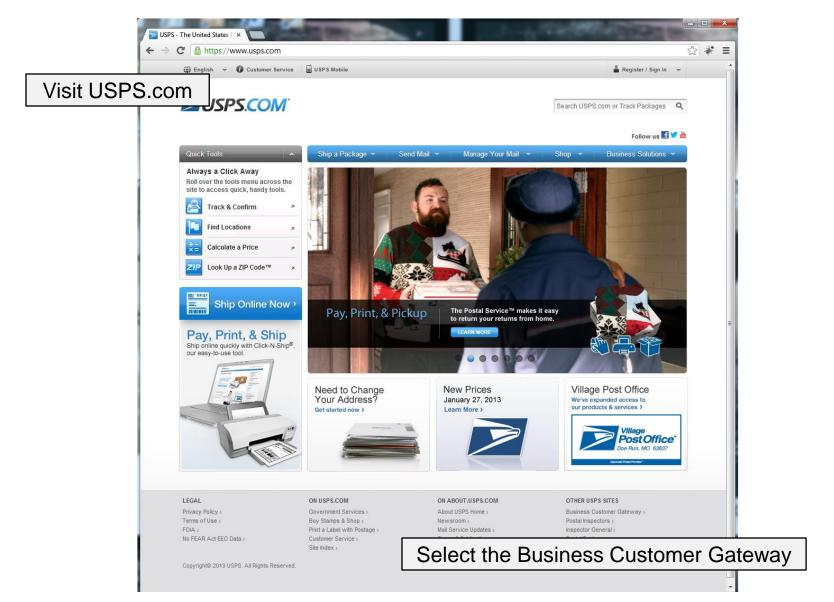
The Mailer ID is a six or nine-digit number assigned by the USPS® that identifies the specific business sending the mailing. Higher volume mailers are eligible to receive six-digit Mailer IDs, and lower volume mailers will receive nine-digit Mailer IDs.

Setting up your Business Mailer ID can be done in just a few minutes and consists of two parts for most people. It is important that you complete the following steps so that you are able to send business mail at an optimal rate starting in 2013.

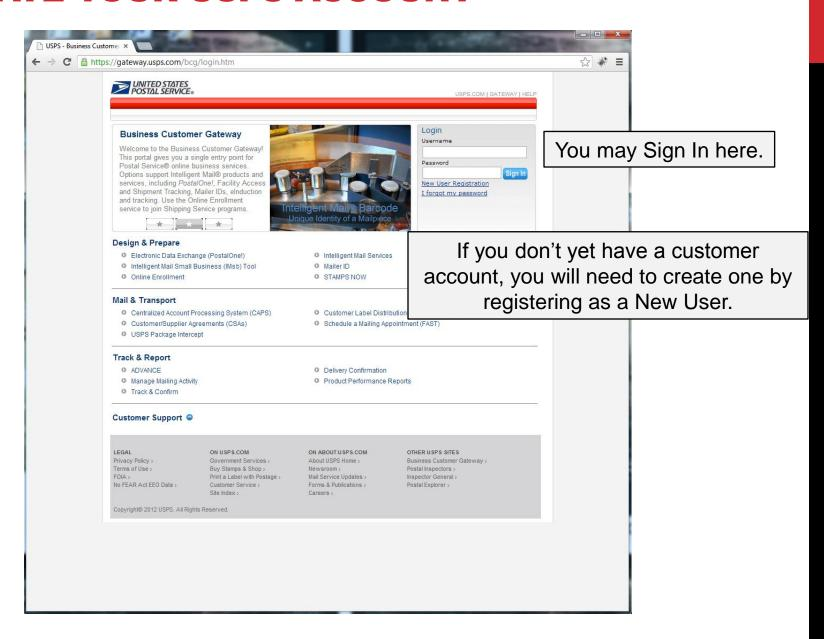
When you are finished, please send your new Mailer ID to Melissa Rogowski at Printing Concepts so that we may keep it on file. You can email Melissa at mrogowski@printingconceptsonline.com

PART 1:

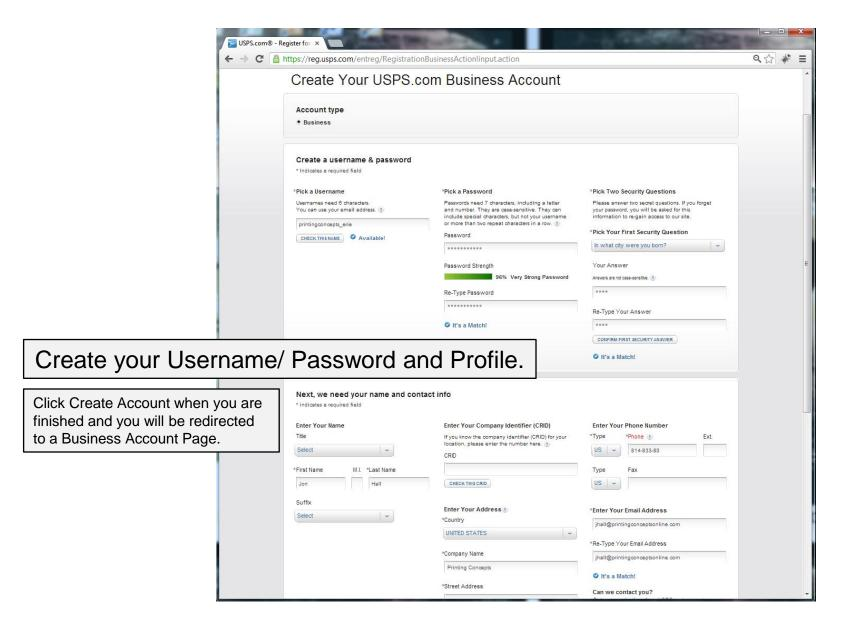
ACQUIRE A BUSINESS MAILER ID



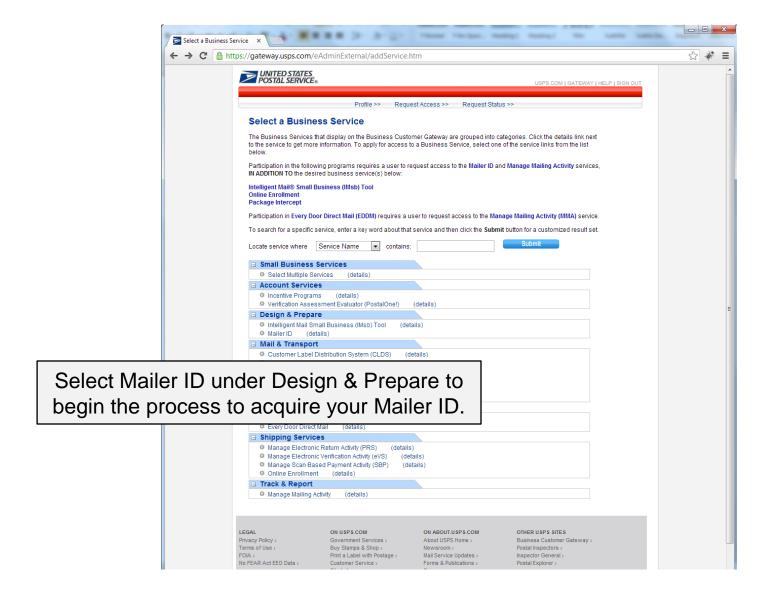
ACQUIRE A BUSINESS MAILER ID CREATE YOUR USPS ACCOUNT



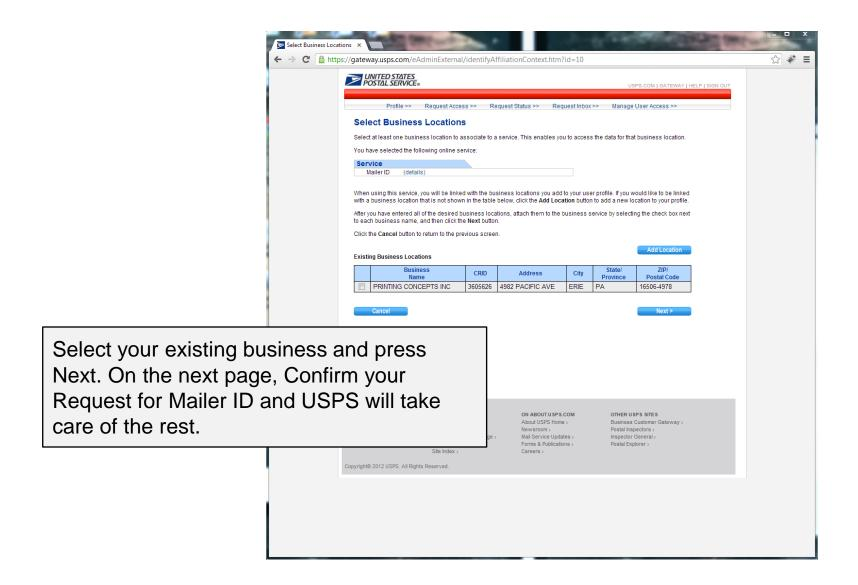
ACQUIRE A BUSINESS MAILER ID CREATE YOUR USPS ACCOUNT



ACQUIRE A BUSINESS MAILER ID SIGNING UP FOR A MAILER ID



ACQUIRE A BUSINESS MAILER ID SIGNING UP FOR A MAILER ID



ACQUIRE A BUSINESS MAILER ID

If you have any questions or concerns, please contact Melissa Rogowski at Printing Concepts. We can also provide additional support if you run into problems while creating your Business Mailer ID.



Erie, PA 16506 814.833.8080 printingconceptsonline.com